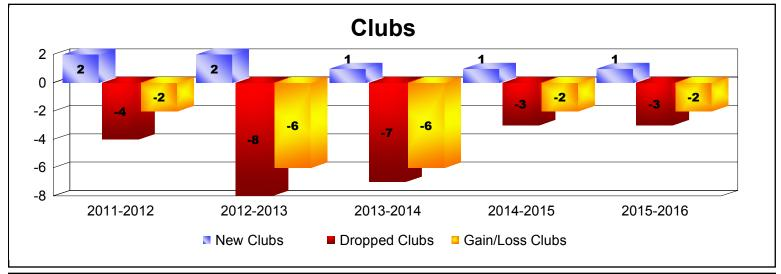
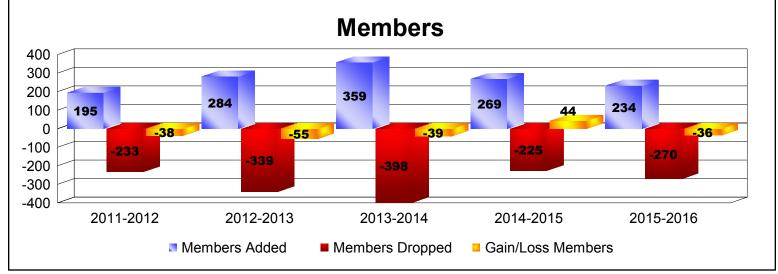
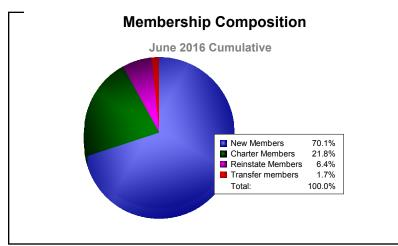
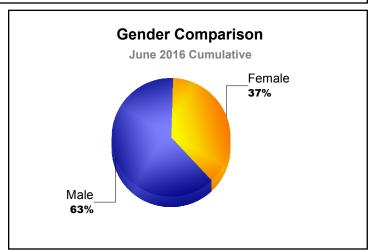
District 413 As of June 2016 Cumulative

Year	New Clubs	Dropped Clubs	Gain/ Loss Clubs	New Members	Charter Members	Reinstate Members	Transfer Members	Total Member Added	Total Members Dropped	Gain/ Loss Members
2011-2012	2	-4	-2	105	72	11	7	195	-233	-38
2012-2013	2	-8	-6	210	42	30	2	284	-339	-55
2013-2014	1	-7	-6	189	50	119	1	359	-398	-39
2014-2015	1	-3	-2	159	60	45	5	269	-225	44
2015-2016	1	-3	-2	164	51	15	4	234	-270	-36
Average	1	-5	-4	165	55	44	4	268	-293	-25









MBR0065 Page 1 of 1 9/15/2016 10:44:02AM